

## MASONRY ANCHORS

# **NCC COMPLIANT** AS5216 CONFORMING

## SCREW ANCHOR ROD HANGER

### Range 6mm

### Zinc Coated Dry, internal applications

#### **FEATURES & BENEFITS**

- Ideal for light duty safety critical & fire rated applications.
- Intended working life of 50 years.
- High tensile single piece anchor, cuts thread into concrete.
- ETA rating Seismic C1.
- Fire rating to 120 minutes.
- Ideal for close to edge & close anchor spacing applications

#### **APPLICATIONS/TRADES**

- HVAC Duct work.
- Fire protection.
- Cable tray applications.





Versatile M8 & M10 Internal Thread



Triple Hi-Lo thread for improved tensile performance



Tapered tip for simpler installation



#### COMPLIANCE











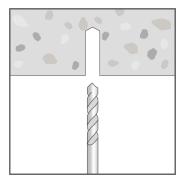
## **TECHNICAL DATA SHEET**

## SCREW ANCHOR ROD HANGER

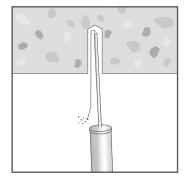
NCC COMPLIANT | AS5216 CONFORMING

RANGE							
Product Code	Pack Qty	ETA Cert'n level	Anchor length (mm)	Drill hole Ø (mm)	Drill hole depth (mm)	Minimum concrete thickness (mm)	Internal thread size
			١ <sub>t</sub>	d <sub>o</sub>	h <sub>1</sub>	h <sub>min</sub>	
ASIMZ06055ETA	50	C1	55	6	65	100	M8 / M10

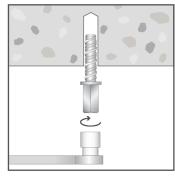
#### INSTALLATION



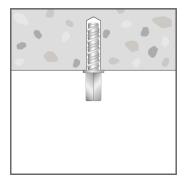
Drill hole into substrate to the specified diameter and depth.



Clear hole of drilling debris.



Insert anchor into hole and screw in using spanner, socket or an impact wrench. Apply constant forward pressure when driving and tighten to the specified torque.



Use hand tools when removing the anchor. Do not remove with power tools if resetting the anchor.

## SCREW ANCHOR ROD HANGER

## NCC COMPLIANT | AS5216 CONFORMING

#### **PRODUCT INSTALL & PERFORMANCE INFORMATION**

							Design Capacities	
Product Code	Anchor length (mm)	Internal thread size	Drill hole depth (mm)	Minimum concrete thickness (mm)	Socket size AF (mm)	Installation torque (Nm)	Uncracked concrete - tension (kN)	Uncracked concrete - shear (kN)
	ι <sub>t</sub>		h <sub>1</sub>	h <sub>min</sub>	sw	T <sub>inst</sub>	N <sub>Rd</sub>	V <sub>Rd</sub>
ASIMZ06055ETA	55	M8 / M10	65	100	17	15	6.1	6.0

Note:

Concrete cylinder compressive strength = 32MPa.

Single anchor capacity - no nearby edge, minimum recommended concrete thickness. For combined load cases (tension & shear) - must also comply with  $(N^* / N_{Bd}) + (V^* / V_{Bd}) \le 1.2$ .

**Important Disclaimer:** Product performance information contained herein is based on ETA certificate data and AS5216:2021 inputs as appropriate. Capacity information is limited to very simple load case configurations and is provided to enable a relative comparison within and across product ranges. The design of an anchoring solution for a particular application should be conducted by an appropriately qualified design professional.

Whilst every care was taken in the preparation of this publication, Bremick® accepts no responsibility for the accuracy of the information supplied. Bremick® reserves the right to make alterations to product specifications as part of ongoing product development and improvement. This publication serves as a guide and it's the responsibility of the end user to ensure product suitability for their application. The contents of this publication are the exclusive copyright of Bremick® and may not be reproduced without permission.



Bremick Pty Ltd Head Office | 88 Dalmeny Avenue, Rosebery 2018 National Distribution Centre | M5/M7 Logistics Park, Warehouse 4B, 290 Kurrajong Road, Prestons NSW 2170

www.bremick.com.au