

NCC COMPLIANT AS5216 CONFORMING

KEW UNIVERSAL FRAME ANCHOR HEX & COUNTERSUNK HEAD Range 10mm

Zinc Plated Screws
Dry, internal applications

FEATURES & BENEFITS

- Multiple fixings in non structural applications.
- Intended working life of 50 years.
- ETA rating ETAG 020, Multiple fixings in non structural applications.

APPLICATIONS/TRADES

- Fixing to concrete, solid & hollow masonry units.
- Timber Framing.
- Gates, metal brackets.
- Door frames, windows, battens.





Available in Hex head and countersunk head options



Triple fins prevent anchor spinning in hole



Nylon sleeve provides insulation between fixing screw and substrate



COMPLIANCE



AS5216



ETAG 020





KEW UNIVERSAL FRAME ANCHOR HEX & COUNTERSUNK HEAD NCC COMPLIANT | AS5216 CONFORMING

PRODUCT INFORMATION - Countersunk screw head						
Product Code	Pack Qty	Maximum k Qty Anchor length fixture (mm) thickness (mm)		Drill hole dimensions @ tfix, max (mm)	Torx Drive Bit	
		I _t	t _{fix, max}	$d_{\rm O} x h_1$		
RDDTZ100802	50	80	10		T40	
RDDTZ101002	50	100	20	Ø10 x 90	T40	
RDDTZ101202	50	120	40		T40	
RDDTZ101402	50	140	60		T40	
RDDTZ101602	50	160	80		T40	
RDDTZ101802	50	180	100		T40	
RDDTZ102002	50	200	120		T40	



Note:

For a fixture thickness (tfix) that is less than the tfix,max value tabled above:

- increase the drill hole depth (h1) by (tfix,max - tfix actual)

PRODUCT INFORMATION - Hexagonal screw head						
Product Code	Pack Qty	Maxin Qty Anchor length fixtu (mm) thickr (mn		Drill hole dimensions @ tfix, max (mm)	Socket size AF (mm)	
		l _t	t _{fix, max}	d _o x h ₁	sw	
RDDSZ100802	50	80	10			
RDDSZ101002	50	100	20			
RDDSZ101202	50	120	40			
RDDSZ101402	50	140	60			
RDDSZ101602	50	160	80	Ø10 x 90	13	
RDDSZ101802	50	180	100			
RDDSZ102002	50	200	120			
RDDSZ102302	50	180	150			
RDDSZ102602	50	200	180			



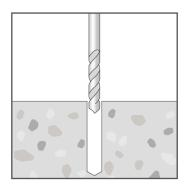
For a fixture thickness (tfix) that is less than the tfix,max value tabled above:

- increase the drill hole depth (h1) by (tfix,max - tfix actual)

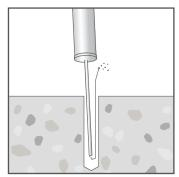


KEW UNIVERSAL FRAME ANCHOR HEX & COUNTERSUNK HEAD NCC COMPLIANT | AS5216 CONFORMING

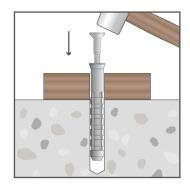
INSTALLATION



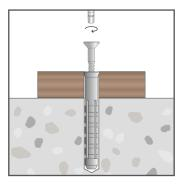
Drill hole into substrate to the specified diameter and depth



Clear hole of drilling debris.



Tap anchor through the fixture into the substrate until all are firmly in contact



Drive the screw until it is flush with the anchor head using an electric screwdriver to set the anchor

PRODUCT INSTALL & PERFORMANCE INFORMATION - Concrete						
				Design Capacities		
Product Code	Drill hole dimensions @ tfix, max (mm)	Anchor embedment depth (mm)	Minimum concrete thickness (mm)	Uncracked concrete - tension (kN)	Uncracked concrete - shear (kN)	
	$\mathbf{d_0} \mathbin{\times} \mathbf{h_1}$	h _{nom}	h _{min}	N _{Rd}	V_{Rd}	
All anchors tabled above	Ø10 x 90	80	115	1.6	3.8	

Note: Concrete cylinder compressive strength \geq 20MPa

Valid for temperature range 50 °C / 80 °C (maximum air temperature / maximum short-term temperature).

For combined load cases - must also comply with $(N^*/N_{Rd}) + (V^*/V_{Rd}) \le 1.2$ Single anchor - no nearby edge, minimum recommended concrete thickness

Refer to ETA document for details



KEW UNIVERSAL FRAME ANCHOR HEX & COUNTERSUNK HEAD NCC COMPLIANT | AS5216 CONFORMING

PRODUCT INSTALL & PERFORMANCE INFORMATION - Concrete					
			Design Capacities		
Product Code	Drill hole dimensions	Anchor embedment depth (mm)	Load in any direction (kN)		
	@ tfix, max (mm)		Solid Masonry	Hollow Masonry	
	$ extbf{d}_{ extsf{O}} imes extbf{h}_{ extbf{1}}$	h _{nom}	F _{Rd}	F _{Rd}	
All anchors tabled above	Ø10 x 90	80	1.1	0.3	

Note: Masonry unit compressive strength ≥ 20MPa

Valid for temperature range 50 °C / 80 °C (maximum air temperature / maximum short-term temperature).

Single anchor - no nearby edge, minimum recommended concrete thickness

Refer to ETA document for details of the relevant masonry units

Important Disclaimer: Product performance information contained herein is based on ETA certificate data and AS5216:2021 inputs as appropriate. Capacity information is limited to very simple load case configurations and is provided to enable a relative comparison within and across product ranges. The design of an anchoring solution for a particular application should be conducted by an appropriately qualified design professional.